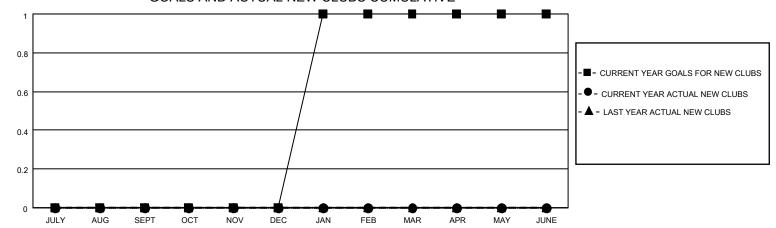
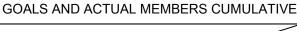
## MONTHLY MEMBERSHIP PROGRESS REPORT

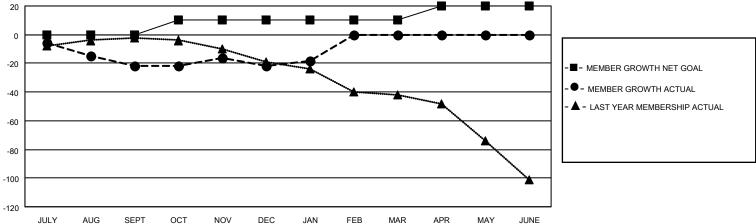
LOCATION IOWA District 9 SE Results as of: 1/31/2023

Clubs RESULTS FOR 2022-2023				Members RESULTS FOR 2022-2023			
JULY/AUG/SEPT	0	0	0	JULY/AUG/SEPT	0	16	37
OCT/NOV/DEC	0	0	0	OCT/NOV/DEC	10	16	16
JAN/FEB/MAR	1	0	0	JAN/FEB/MAR	0	10	5
APR/MAY/JUNE	0	0	0	APR/MAY/JUNE	10	0	0

## GOALS AND ACTUAL NEW CLUBS CUMULATIVE







DROPPED CLUBS: 0		15 CLUBS OF 40 ADDED 1 OR MORE NEW MEMBERS	GENDER DISTRIBUTION		
		MORE NEW MEMBERS	MALE	549 (67.36%)	
			FEMALE	266 (32.64%)	
DROPPED MEMBERS			NON BINARY	0 (0.00%)	
			PREFER NOT TO ANSWER	0 (0.00%)	
DECEASED	6				
CLUB CANCELLED	0	CLICK HERE FOR CUMULATIVE	TOTAL FAMILY UNIT MEMBERS	166	
OTHER	52	MEMBERSHIP DATA			
TOTAL	58		FAMILY MEMBERS PAYING HAI	F DUES 84	